L A R I V E 4







### M E R A A S

# a leading developer in Dubai

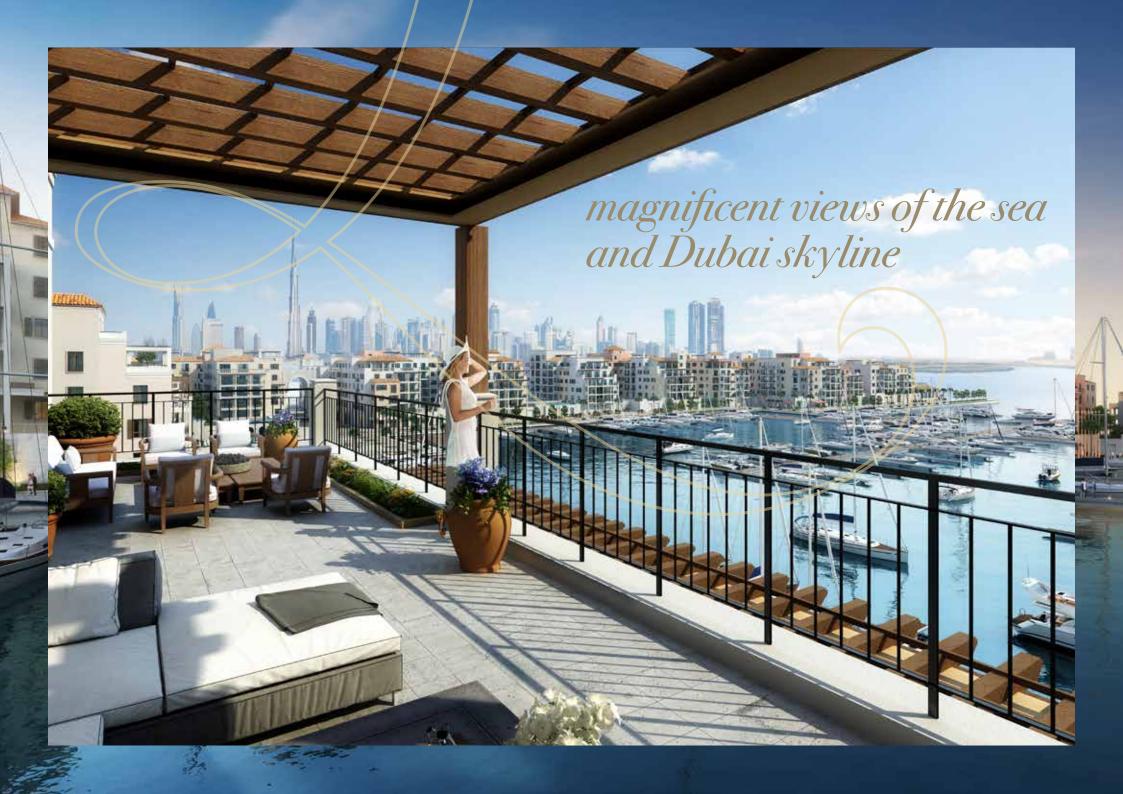
Meraas is dedicated to making Dubai and the UAE better for people to live, work and play, connecting people with lifestyle opportunities at some of Dubai's most sought-after addresses. Modern residences at City Walk, Bluewaters, Jumeira Bay, Pearl Jumeira and La Mer are exquisitely designed with the aim of stimulating a creative urban culture where thriving communities can take root. Our investments in food, retail, leisure, hotels, health and real estate are also ensuring a better future for generations to come.



experience a truly world-class beachfront at La Mer

La Mer is a world-class beachfront set within the prestigious Jumeirah 1 neighbourhood. The destination incorporates a minimalist and contemporary design with a mix of dining, shopping, leisure, entertainment and hospitality experiences; a residential community and 2.5 kilometres of relaxing beaches. La Mer also benefits from excellent connectivity to the popular locations in city, as well as its international airports.





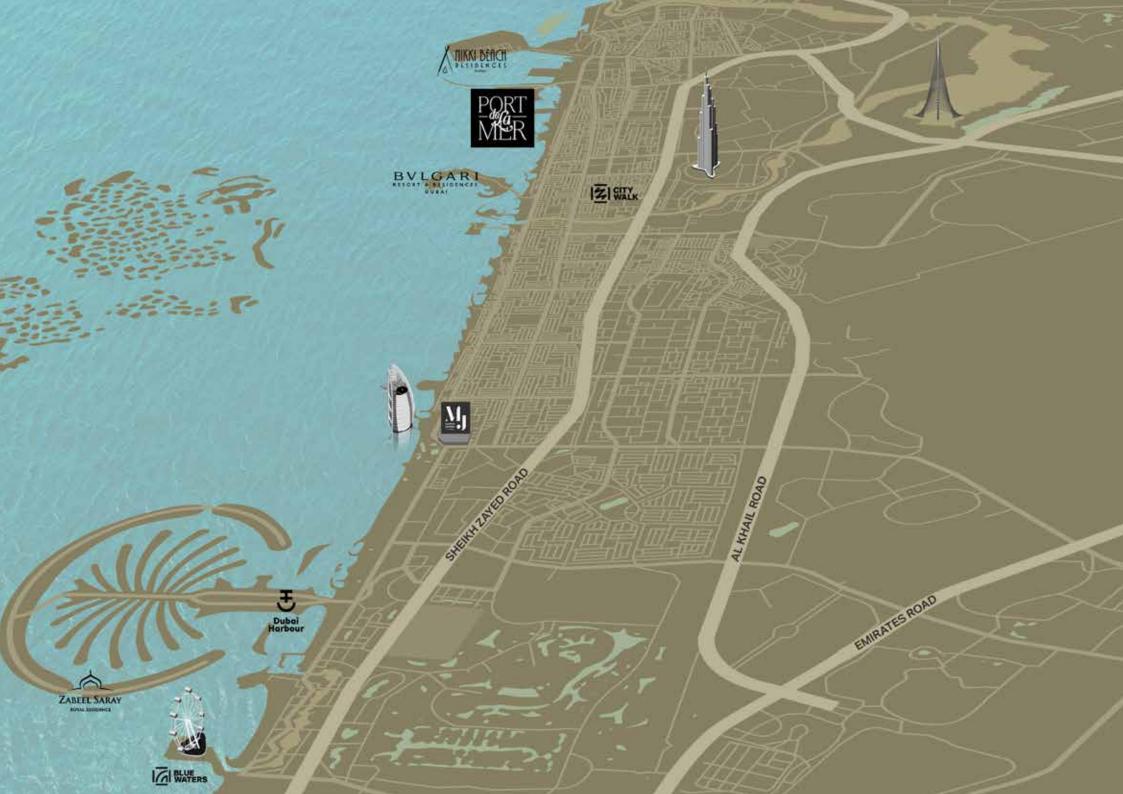


#### CONNECTIVITY

## travel around the city and beyond with ease

Port de La Mer can be reached by road and sea, meaning residents can take in the spectacular coastline at their leisure, be at one of the city's famous shopping malls in minutes or be boarding a flight to more than 240 destinations in next to no time. Residences at Port de La Mer are within 10-minutes from La Mer and City Walk, a lifestyle destination by Meraas, with great road links to the city's two airports.

- 5 min La Mer by Meraas
- 10 mins City Walk by Meraas
- 15 min Dubai International Airport
- 45 min Al Maktoum International Airport



#### AMENITIES

unmatched facilities at your doorstep

Residential amenities including large swimming pools, a gym, beach and marina access. Hotels, retail outlets and restaurants, all conveniently nestled along the waterfront, will infuse energy and vitality to life at Port de La Mer. A central podium, bustling piazzas and conveniently located bridges will help knit this picturesque setting together and allow residents to move freely throughout inviting open spaces.





### LARIVE

## live for moments that you can't put into words

With winding walkways, lush green terraces and views that dreams are made of, La Rive at Port de La Mer is truly one-of-a-kind. With a world-class marina and hospitality experiences, along with unmatched amenities, this island getaway is perfect for those who enjoy the finer things in life. Choose from a spectacular selection of 1, 2, 3, 4, and 5-bedroom apartments.



MASTER PLAN

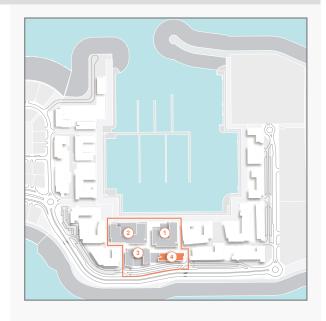


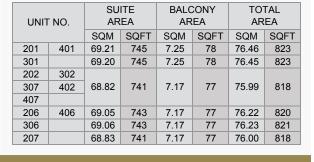


FLOOR PLANS

LEVEL 2, 3, 4










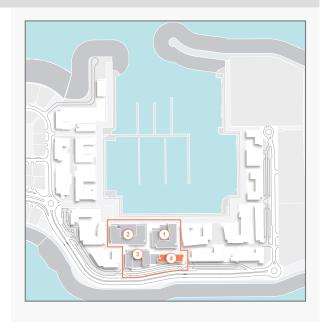












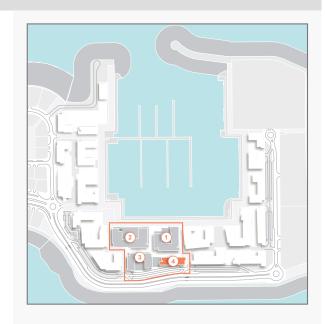




UNIT NO.	SU AR	ITE EA	BALC AR		TOTAL AREA	
	SQM	SQFT	SQM	SQFT	SQM	SQFT
101	69.21	745	15.90	171	85.11	916







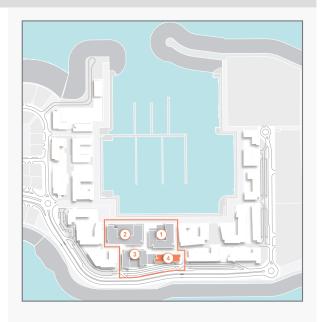




UNIT NO.	SUITE AREA		BALC AR		TOTAL AREA	
	SQM	SQFT	SQM	SQFT	,	SQFT
102	68.82	741	15.86	171	84.68	911











UNIT NO.	SU AR	ITE EA	BALC AR		TOTAL AREA	
	SQM	SQFT	SQM	SQFT	SQM	SQFT
107	68.82	741	17.24	186	86.06	926



JILDING 4 - LEVEL 1, 2, 3, 4

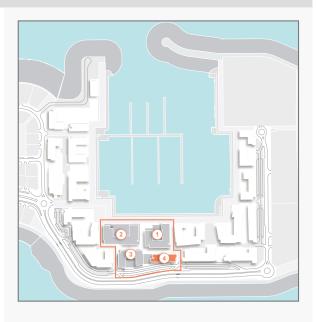










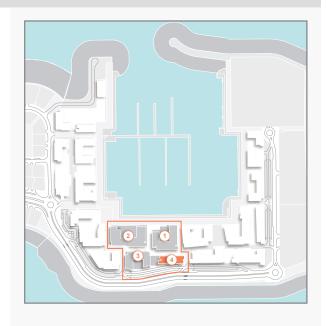


UNIT	JNIT NO.		NO. SUITE AREA			TOTAL AREA	
		SQM	SQFT	SQM	SQFT	SQM	SQFT
111	211	68.92	742	8.48	91	77.40	833
311		68.93	742	8.49	91	77.42	833
411		68.92	742	8.49	91	77.41	833
					-		-











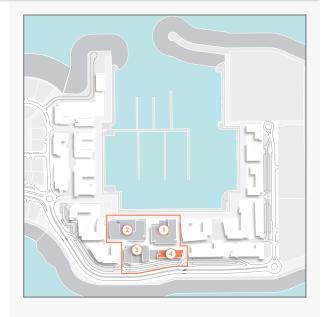


UNIT NO.	SUITE AREA		BALC AR		TOTAL AREA	
	SQM	SQFT	SQM	SQFT	SQM	SQFT
106	69.05	743	17.75	191	86.80	934





BALCONY







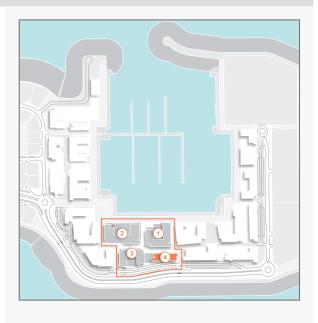
















UNIT NO.	SU AR	ITE EA	BALC AR		TOTAL AREA		
	SQM	SQFT	SQM	SQFT	SQM	SQFT	
103	68.75	740	9.80	105	78.55	846	



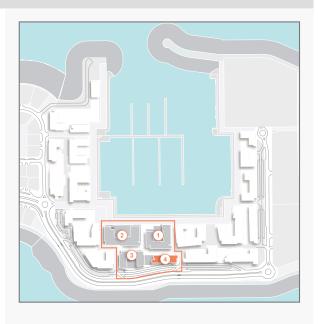












			SU	SUITE		CONY	TOTAL	
UNIT NO.		AREA		AREA		AREA		
			SQM	SQFT	SQM	SQFT	SQM	SQFT
110	210	310	104.57	1126	8.48	91	113.05	1217
208			104.30	1123	8.53	92	112.83	1214
308			104.18	1121	8.53	92	112.71	1213
408			104.20	1122	8.53	92	112.73	1213
410			104.56	1125	8.48	91	113.04	1217



 $\bigotimes_{N}$ 









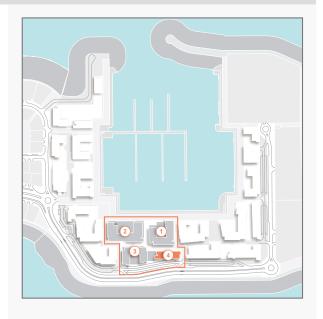


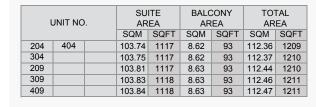
SUITE AREA		AR	EA	TOTAL AREA	
M	SQFT	SQM	SQFT	SQM	SQFT
1.31	1123	9.11	98	113.42	1221
	M	M SQFT	M SQFT SQM	QM SQFT SQM SQFT	QM SQFT SQM SQFT SQM



**BUILDING 4** 









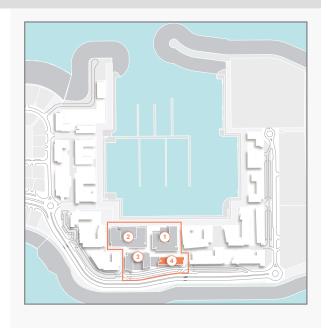












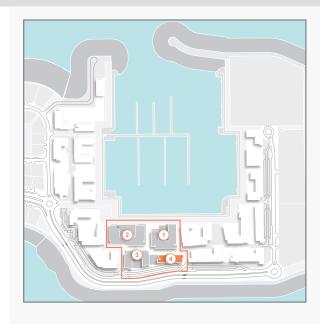




SUITE AREA			EA	TOTAL AREA	
SQM	SQFT	SQM	SQFT	SQM	SQFT
103.81	1117	25.56	275	129.37	1393
í	SQM	SQM SQFT	SQM SQFT SQM	SQM SQFT SQM SQFT	SQM SQFT SQM SQFT SQM







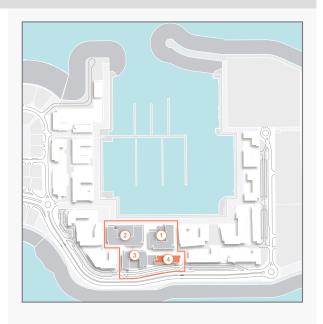




UNIT NO.	SUITE AREA		BALC AR	ONY EA	TOTAL AREA	
	SQM	SQFT	SQM	SQFT	SQM	SQFT
105	103.98	1119	26.25	283	130.23	1402











	SU	ITE	BALC	CONY	TOTAL		
UNIT NO.	AREA		AREA		AREA		
	SQM	SQFT	SQM	SQFT	SQM	SQFT	
104	103.74	1117	26.66	287	130.40	1404	



**BUILDING 4** 



